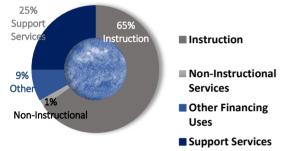
Financial Profile

2017-18 Budget Millage	\$104,346,250 23.66
2017-18 REVENUES	
Local Revenue	74.3%
State Sources	
Federal/Other Sources	0.7%

2017-18 EXPENDITURES



MILLAGE RATES

- Dallastown's average tax increase during the past 7 years is 0.88%.
- Median residential homestead assessment is \$150,510.
- Dallastown's salary costs have increased an average of only 0.8% per year since 2011-12.

5-Year Millage Rate History

Year	Millage Rate	<u>% Increase</u>
2013-14	22.26	0%
2014-15	22.26	0%
2015-16	22.26	0%
2016-17	22.93	3.0%
2017-18	23.66	3.2%

Board of School Directors

Ronald J. Blevins, President John E. Hartman, Vice President Steven C. Bentzel Sue A. Heistand Paul M. (Mike) Jones William A. Lytle Michael D. Noll, Jr. Anthony J. Pantano Hilary S. Trout Gabriella Ream, Student Representative


District Administrators

Ronald E. Dyer, Ed.D., Superintendent Joshua A. Doll, Ed.D., Assistant Superintendent Susan A. Brousseau, Ed.D., Director of Special Education Kurt Rohrbaugh, Business Manager Harry A. Eimerbrink, Director of Buildings & Grounds Troy A. Fisher, Director of Human Resources Amy S. Kostoff, Assistant Director of Special Education Stephanie A. Ferree, Ed.D., Supervisor of Curriculum, Instruction & Federal Programs Thomas P. Stauffer, Director of Information Technology

Building Administrators

Dallastown Elementary/Leaders Heights Elementary Charles E. Patterson, Principal Loganville-Springfield Elementary Kelly S. Kessler, Principal Denise N. Blackwell, Assistant Principal **Ore Valley Elementary** Greg W. Anderson, Ed.D., Principal Brian M. Smith, Assistant Principal York Township Elementary Marcus A. Bouchillon, Principal Brian M. Smith, Assistant Principal **Dallastown Area Intermediate School Red Community** Erin M. Heffler, Ed.D., Principal **Blue Community** Christopher J. Martin, Principal Yellow Community Wayne E. Senft, Ed.D., Principal **Dallastown Area Middle School** Kevin Peters, Ed.D., Principal Barbara Terroso, Assistant Principal Denise N. Blackwell, Assistant Principal **Dallastown Area High School** Zacharv M. Fletcher, Ed.D., Principal Chad M. Bumsted, Assistant Principal Misty D. Wilson, Assistant Principal







DALLASTOWN AREA SCHOOL DISTRICT 700 New School Lane Dallastown, PA 17313 (717) 244-4021 www.dallastown.net

To view the district's Annual Report to the Community, access <u>www.dallastown.net</u>.

Our District

Student Enrollment

K-12 Enrollment*	
Dallastown Elementary	
Leaders Heights Elementary	
Loganville-Springfield Elementary	
Ore Valley Elementary	533
York Township Elementary	469
Intermediate School	1,523
Middle School	1,049
High School	1,906
*includes students in outside placement and LIU #2	12 students
educated at DASD	

Staff

Administration	
Instructional	430
Support	

Student Demographics

Percentage Federal Free & Reduced Program	.30.90
Special Education	1,100
English Learners (EL)	141

Transportation

District Size in Square Miles	52.5
Bus Miles Per Day	5,209
Bus Stops Per Day	4,329
Schools Transported To/From	28

Meals

Number of Meals Served Annually	
Breakfast	179,200
Lunch	566,603

Technology

Total Devices*	6,021
Dallastown Elementary	147
Leaders Heights Elementary	158
Loganville-Springfield Elementary	228
Ore Valley Elementary	273
York Township Elementary	327
Intermediate School	1,600
Middle School	1,160
High School	2,100
Alternative Academy	
*12 additional labs and C sarts throughout schools	

*12 additional labs and 6 carts throughout schools

Student Achievement

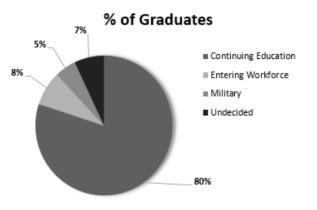
Student performance on the Scholastic Aptitude Test (SAT) is an indicator of the effectiveness of secondary school initiatives. Dallastown students consistently perform above the state and national averages on the SAT, ensuring further academic opportunities after high school graduation.

2017 New SAT Scores

Class of 2017	EVIDENCE BASED READING and WRITING (ERW)		MATH	EMATICS
Number of Students	Dallastown	Pennsylvania	Dallastown	Pennsylvania
320	564	540	550	533

Class of 2018	EVIDENCE BASED READING and WRITING (ERW)		MATH	EMATICS
Number of Students	Dallastown Pennsylvania		Dallastown	Pennsylvania
295	560	554	555	549

2017 Graduation Class Profile

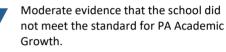


District Value-Added Analysis

Significant evidence that the school exceeded the standard for PA Academic Growth.

Moderate evidence that the school exceeded the standard for PA Academic Growth.

Evidence that the school met the standard for PA Academic Growth.





Significant that the school did not meet the standard for PA Academic Growth.

SUBJECT	TEST/GRADE	2017	3 YEAR AVERAGE
	Keystone (Algebra I)	Δ	Δ
	PSSA Grade 4	V	
Math	PSSA Grade 5		
Iviath	PSSA Grade 6	V	
	PSSA Grade 7		Δ
	PSSA Grade 8	Δ	
	Keystone (Literature)		Δ
	PSSA Grade 4	V	
ELA	PSSA Grade 5	V	
ELA	PSSA Grade 6		Δ
	PSSA Grade 7	V	
	PSSA Grade 8		
	Keystone (Biology)	Δ	Δ
Science	PSSA Grade 4	V	
	PSSA Grade 8		Δ